FCC Version

KATHREIN

The Kathrein RRU 4570 reader is the next generation of RAIN RFID readers and the leading IoT device for all professional AutoID solutions. It is the first choice for professional AutoID solutions, such as industrial automation and vehicle dentification in ruggedised environments.

Its best-in-class 33-dBm UHF RF unit, embedded 4G mobile interface and the powerful scalable processing unit change the way identification works.

Based on the latest RFID standards, such as EPC Gen2v2/ISO 18000-63, Kathrein RRU 4570 reader supports all market leading transponder chip features for security, authentification and encoding.











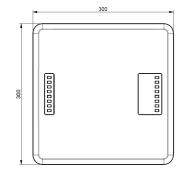
Features

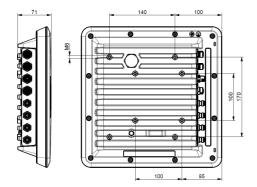
- ruggedised high-end RAIN RFID reader
- powerful IoT gateway
- enhanced RF design
- integrated high secure memory module
- 4 antenna ports
- +33 dBm port power
- @KRAI antenna support
- GPIO
- PoE+
- 2G/3G/4G wireless interface
- basic computing module
- embedded dual-core 800 MHz PC
- open source Linux OS advanced LED visualisation
- IP67 outdoor use*
- type approval for Europe

New Applications

- Manufacturing and Automotive
- Logistics
- Track & Trace
- Intelligent Transportation Systems
- Healthcare

Dimensions [mm]







Risk of material damage!

► Make sure that the depth at which the screws are put into the housing of the reader does not exceed 10 mm (the tightening torque is 5 Nm).

Seneral Specifications

Туре		ETSI Version	FCC Version
		RRU 4570	RRU 4570
Order number		52010290	52010298
RFID			
Frequency range	[MHz]	865–868	902–928
Impedance antenna port	[Ohm]	!	50
Max. TX power, conducted	[dBm]	33 30 (33 dBm with extended cable ler	
Max. TX power, radiated	[dBm ERP] [dBm EIRP]	33	36
RX sensitivity	[dBm]	typ80	
Number of antenna ports	[R-TNC]		4
Standards		EN302208-2 V2.1.1, EN301489-3, EN50364, EN62368-1, EN60529, EPC Gen2 V2, UCODE DNA	FCC Part15, UL, IC, EPC Gen2 V2, UCODE DNA
Voltage			
Local supply	[VDC]	+10	to +30
Connector		M12, A-coded, 4-pole	
Remote feed	[VDC]	PoE+ according to 802.3at (35–57) Make sure that the router/switch supports 30 W in the static mode. Use the cable the length of which does not exceed 100 m. Make sure to use a Cat 6 cable or a higher level cable. Note that the internal supply of GPIO-VCC-pin is not possible with PoE+.	
Connector		M12, X-coded, 8-pole, port 1 only	
Power consumption			
Local supply	[W]	25.4	
Remote feed	[W]	25.4	
Embedded PC			
Processor		ARMv7-A based processor, 2 cores @ 800 MHz	
Flash memory (eMMC)	[Gbyte]		8
RAM DDR3	[Gbyte]	1	
Operating system		Linux	
Ethernet			
Number of Ethernet ports		2	
Datarate	[Mbit/s]	10/100	
Connetor		M12, X-coded, 8-pole	
©KRAI			
TX Frequency	[kHz]	22	
Supply voltage (output)	[V]	5	
Max. current per port	[mA]	100	
LED visualisation			
Freely programmable		12	
Fixed		1 (power LED)	

FTSI Version

General Specifications

Type Order number		ETSI Version RRU 4570	FCC Version RRU 4570	
		52010290	52010298	
2G/3G/4G				
Frequency range GSM/GPRS/EDGE	[MHz]	900/1800		
Frequency range UMTS/HSPA	[MHz]	800/1800/2100		
Frequency range 4G	[MHz]	800/900/1800/2100/2600		
Max. TX power (dependent on class and modulation)	[dBm]	33		
GPIO				
Max. input voltage	[V]	30		
Max. output voltage	[V]	30		
Max. current per output port	[mA]	500		
Max. current over all outputs	[mA]	1500		
Connector		M12, A-coded, 12-pole		
RFID controller				
Processor		ARMv7-A based p	ARMv7-A based processor with 600 MHz	
Flash memory eMMC	[Gbyte]		4	
RAM DDR2	[Mbyte]	128		
Operating system		Linux		
Mechanical properties				
Weight	[kg]		4.00	
Degree of protection		IP67*		
Operating temperature range	[°C]	-20 to +55		
Storage temperature range	[°C]	-4	-40 to +85	
Dimensions (L x W x H)	[mm]	300 x 300 x 71		

* if all connections are made with a Kathrein cable or have Kathrein protective caps

Inserting a SIM Card into the RRU 4570 Reader

RRU 4570 reader has a 2G/3G/4G connection option. This chapter describes how to insert a SIM card into the reader.

- ✓ You have a micro-SIM card available.
- 1. Open the screw at ①



- 2. Open the SIM card slot in the direction shown.
- 3. Insert the micro-SIM card into the slot.
- 4. Lock the slot in the direction shown.
- 5. Close the screw to seal the SIM card slot.

KATHREIN Solutions GmbH, Kronstaudener Weg 1, 83071 Stephanskirchen, Germany

Phone +49 8036 90831-20 | Fax +49 8036 90831-69 | www.kathrein-solutions.com | info@kathrein-solutions.com

Power Supply

M12, A-coded, 4-pin, male

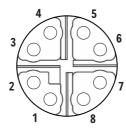


Pinout Power Supply

Pin	Allocation	
1	+24 V DC	
2	GND	
3	GND	
4	+24 V DC	

Ethernet

M12, X-coded, 8-pin, female

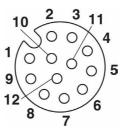


Pinout communication PoE+

Pin	Data	PoE
1	TX+	PoE Mode A
2	TX-	PoE Mode A
3	RX+	PoE Mode A
4	RX-	PoE Mode A
5		PoE Mode B
6		PoE Mode B
7		PoE Mode B
8		PoE Mode B

GPIO

M12, A-coded, 12-pin, female



Pinout general purpose input output

Pin	Allocation	Pin	Allocation
1	OUT_CMN	7	UB
2	OUTPUT_1	8	OUTPUT_4
3	INPUT_3	9	OUTPUT_3
4	INPUT_CMN	10	OUTPUT_2
5	INPUT_1	11	INPUT_2
6	GND	12	INPUT_4